Lecture 8. Colloid systems. Micelles

Lecturer Yanovska Anna Olexandrivna General chemistry department Sumy State University

What kind of systems are colloid systems?

Many definitions exist:



- Those systems in which the surface plays significant role in their behaviour.
- Colloids are those (disperse) systems which consist particles in size of 1 nm-500 nm (1nm = 10⁻⁹ m) The colloid state is independent on the chemical nature, every condensed phase can be turned into colloidal system.

What is a colloid?

Finely-divided dispersion of one phase in another Size of dispersed ("solute-like") entity >> ordinary molecules Example: blood cell in water.

Solution

homogeneous particles are molecules Suspension heterogeneous particles settle out

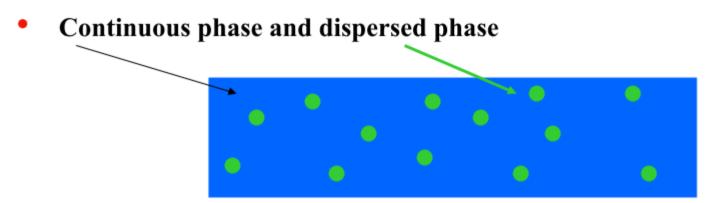
Colloid

size 1–1000 nm

particles remain suspended

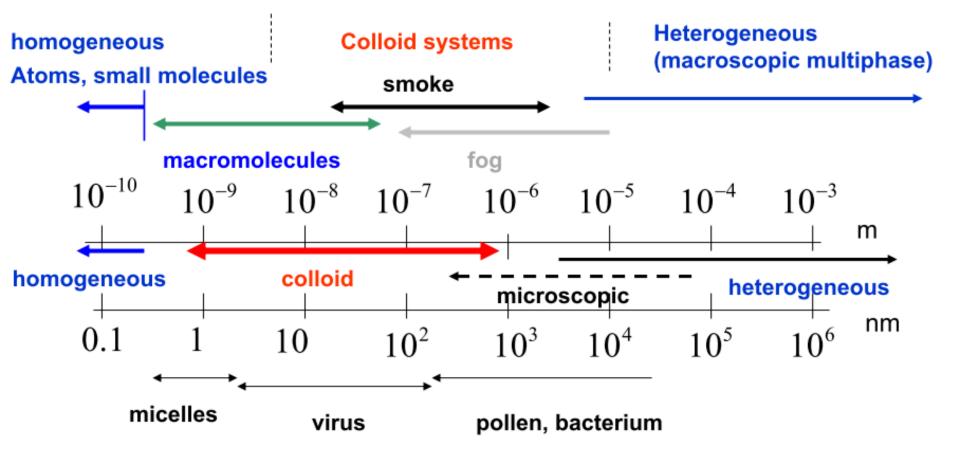
Property	True solution	Suspension	Colloidal solution	
Nature	Homogeneous	Heterogeneous	Appears to be homogenous but actually heterogeneous	
Particle size	< 10 ⁻⁹ Aº (1 nm)	> 1000 Aº (100 nm)	Between 10 A ^o (1 nm) to 1000 A ^o (100 nm)	
Sedimentation	Do not settle	Settle on standing	Do not settle	
Diffusion	Diffuse quickly	Unable to diffuse	Diffuse slowly	
Visibility	Particles invisible	Particles visible by naked eye or under microscope	Particles scatter light and can be observed under ultramicroscope	
Filterability	Pass easily through animal membrane and filter paper	Unable to pass through animal membrane or filter paper	Pass through filter paper but not through animal membrane	
Appearance	Clear and transparent	Opaque	Translucent	

Characteristics of colloids



- Thermodynamically unstable but kinetically stable (i.e. they are stable indefinitely)
- Classified in terms of dispersed substance (solid, liquid, gas) in dispersing medium (solid, liquid, gas)
- Dispersed phase 10–1000 nm particles:
 - Large surface area to volume ratio
 - Size appropriate for scattering light
 - May have charged surfaces
- The name: Greek *kolla* = glue, *eidos*= like

Are the colloid systems are homogeneous or heterogeneous?



Dispersed Systems:

- Dispersed systems consist of particulate matter (dispersed phase), distributed throughout a continuous phase (dispersion medium).
- They are classified according to the particle diameter of the dispersed material:
- 1- Molecular dispersions (less than 1 nm)
- Particles invisible in electron microscope
- Pass through semipermeable membranes and filter paper
- Particles do not settle down on standing
- Undergo rapid diffusion
- E.g. ordinary ions, glucose

Dispersed Systems:

2- Colloidal dispersions (1 nm - 0.5 um)

- Particles not resolved by ordinary microscope, can be detected by electron microscope.
- Pass through filter paper but not pass through semipermeable membrane.
- Particles made to settle by centrifugation
- Diffuse very slowly
- E.g. colloidal silver sols, naural and synthetic polymers

3- Coarse dispersions (> 0.5 um)

- Particles are visible under ordinary microscope
- Do not pass through filter paper or semipermeable membrane.
- Particles settle down under gravity
- Do not diffuse
- E.g. emulsions, suspensions, red blood cells

Examples of colloidal systems from daily life



Foams




MIR



Fog, smoke



Detergents



Aerogel



Blood

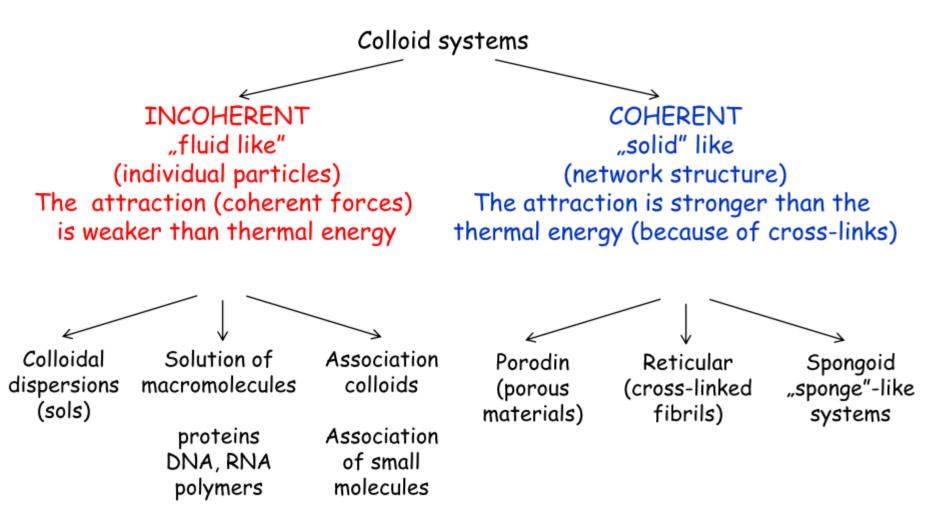


Paints



Cosmetics

Classification of colloids

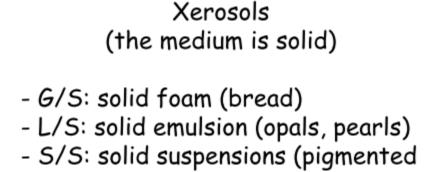


Classification of colloids

Colloidal dispersions (sols)

Aerosols (the medium is gas)

- L/G: fog, mists, spray
- S/G: smoke, colloidal powder
- S/L/G: smog



plastics)

Liosols (the medium is liquid)

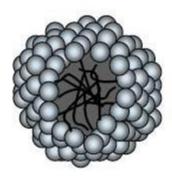
- G/L: foam (whipped cream)
- L/L: emulsion (milk)
- S/L: suspension (toothpaste, mud)

Comparison of colloidal sols

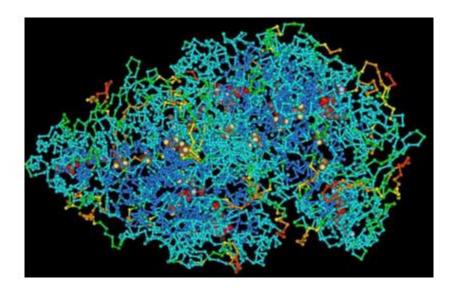
Lyophilic	Associated	Lyophobic
Dispersed phase (large organic mole. With colloidal size)	Dispersed phase (micelles of organic molec. Or ion –size below the colloidal range)	Dispersed phase (Inorganic particles as gold)
Molec. of dispersed phase are solvated	Hydrophilic and lyophilic portion are solvated ,	Not formed spontaneously
Formed spontaneously	Formed at conc. above CMC	
The viscosity ↑ with ↑ the dispersed phase conc.	The viscosity ↑ with ↑ the micelles conc.	Not greatly increase
Stable dispersion in presence of electrolytes	CMC↓ with electrolytes	Unstable dispersion in presence of electrolytes

Classification of colloids

Association colloids



Macromolecular colloids




Optical Properties of Colloids

1 Faraday-Tyndall effect

- when a strong beam of light is passed through a colloidal sol, the path of light is illuminated (a visible cone formed).
- This phenomenon resulting from the scattering of light by the colloidal particles.

Unlike solutions, colloidal suspensions exhibit light scattering.



lyndal effect

1. purple gold sol

2. copper sulfate solution

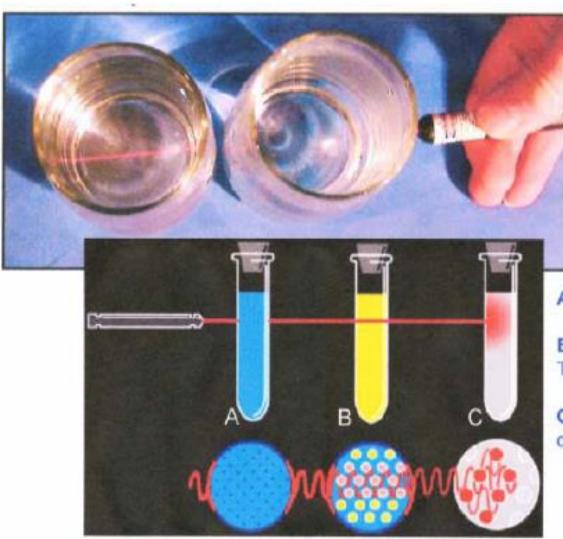
 iron(III) hydroxide colloid

Optical Properties of Colloids

- The same effect is noticed when a beam of sunlight enters a dark room through a slit when the beam of light becomes visible through the room.
- This happens due to the scattering of light by particles of dust in the air.



The Faraday-Tyndall effect

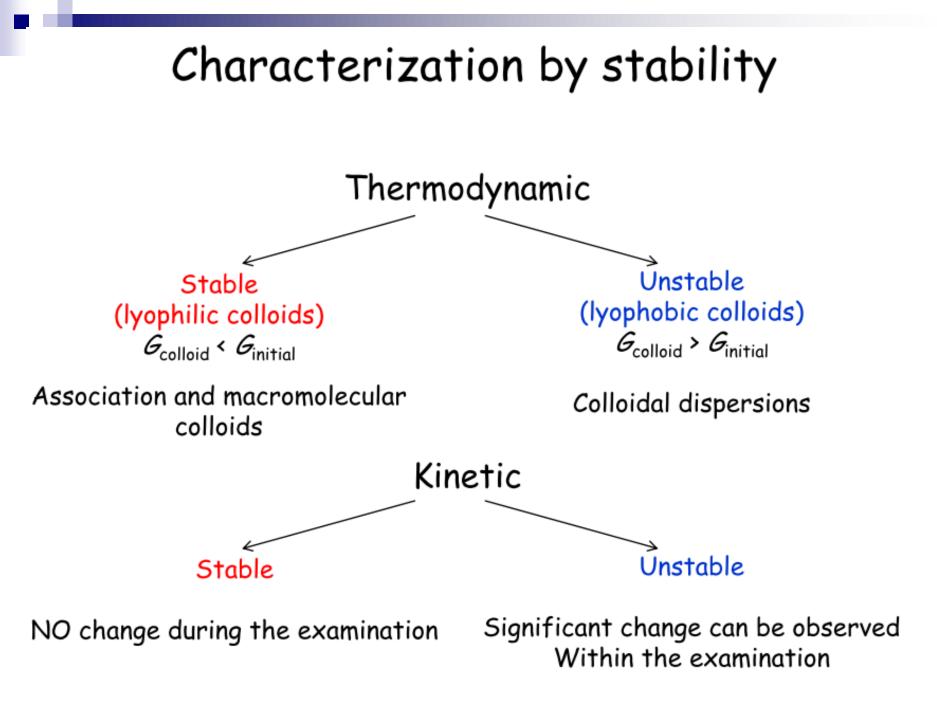


Tyndall Effect: Laser Pointer traveling through a solution (right) and through a colloidal suspension (left).

A: Solution

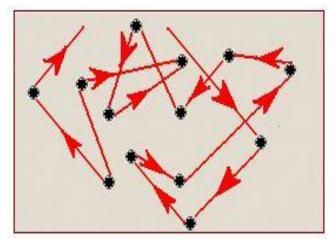
B: Colloidal Suspension Transparent

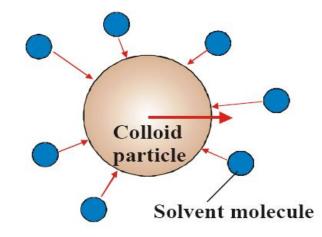
C: Colloidal Suspension completely absorbing light



1-Brownian motion

- The zig-zag movement of colloidal particles continuously and randomly.
- This brownian motion arises due to the uneven distribution of the collisions between colloid particle and the solvent molecules.
- Brownian movement was more rapid for smaller particles.
- It decrease with increase the viscosity of the medium.





2- Diffusion

- Particles diffuse spontaneously from a region of higher conc. To one of lower conc. Until the conc. of the system is uniform throughout.
- Diffusion is a direct result of Brownian motion.
- *Fick's first law* used to describe the diffusion: (The amount of Dq of substance diffusing in time dt across a plane of area A is directly proportional to the change of concentration dc with distance traveled

dq = -DA (dc / dx) dt

- D → diffusion coefficient the amount of the material diffused per unit time across a unit area when dc/dx (conc. gradient) is unity.
- The measured diffusion coeffecient can be used to determine the radius of particles or molecular weight.

- **3- Osmotic pressure**
- van 't hoff equation:

 $\pi = cRT$

- Can be used to determine the molecular weight of colloid in dilute solution.
- Replacing c by C / M (where C = the grams of solute / liter of solution, M = molecular weight)

 $\pi/C = RT/M$

 π = osmotic pressure R= molar gas constant

4- Sedimentation

- The velocity of sedimentation is given by Stokes' Law:

v = d2 (ρi-ρe)g/18η

- V = rate of sedimentation
- D = diameter of particles
- ρ = density of internal phase and external phase
- g = gravitational constant
- η = viscosity of medium

5- Viscosity:


- It is the resistance to flow of system under an applied stress. The more viscous a liquid, the greater the applied force required to make it flow at a particular rate.
- The viscosity of colloidal dispersion is affected by the shape of particles of the disperse phase:

Spherocolloids — dispersions of low viscosity

Linear particles _____more viscous dispersions

Electric Properties Of Colloids

- The particles of a colloidal solution are electrically charged and carry the same type of charge, either negative or positive.
- The colloidal particles therefore repel each other and do not cluster together to settle down.
- The charge on colloidal particles arises because of the dissociation of the molecular electrolyte on the surface.
- E.g. As_2S_3 has a negative charge During preparation of colloidal As_2S_3 , H_2S is absorbed on the surface and dissociate to H⁺ (lost to the medium) and S⁻² remain on the surface of colloid.
- Fe(OH)₃ is positively charged
 Due to self dissociation and loss of OH⁻
 to the medium, so they become [Fe(OH)₃] Fe⁺³



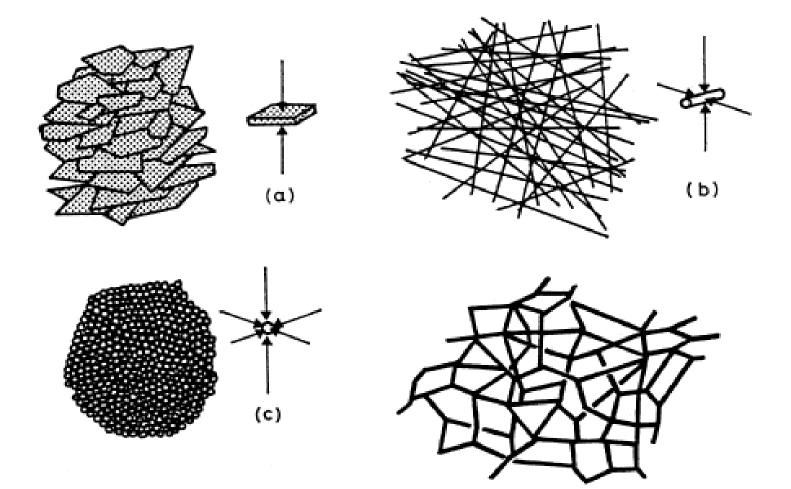
Size and shape of colloids:

- The shape of colloidal particles in dispersion is important:

The more extended the particle — the greater its specific surface — the greater the attractive force between the particles of the dispersed phase and the dispersion medium.

- Flow, sedimentation and osmotic pressure of the colloidal system affected by the shape of colloidal particles.
- Particle shape may also influence the pharmacologic action.

Different shapes of colloids



(d)

Surfactants

- Important in colloid and surface chemistry and biology
- <u>Surface-active agent</u>: molecule with hydrophobic (= lipophilic) and hydrophilic (= lipophobic) portions.

e.g: (a) sodium dodecyl sulfate CH₃(CH₂)₁₁-OSO₃⁻ Na⁺

(b)salts of bile acids – sodium deoxycholate OH CO_2 ^Š Na⁺ OH OH

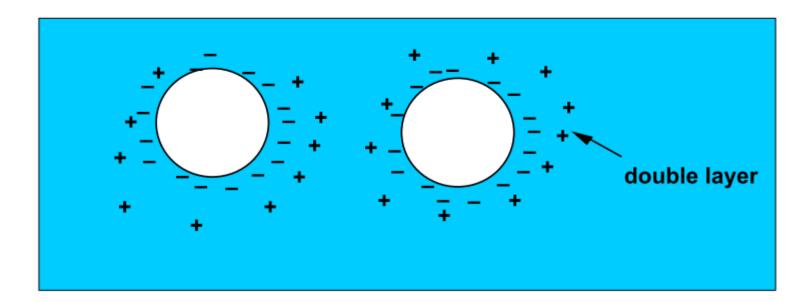
• Can also be cationic, e.g. C₁₄H₂₉NH₃⁺Br⁻ (a common disinfectant)

Ionic surfactants

- Ionic surfactants: e.g. sodium dodecyl sulfate
- A<u>d</u>sorbs onto a (hydrophobic) colloid: hydrophobic part in/on (organic) colloid, hydrophilic part in water: thermodynamically advantageous.
- Colloidal stability through electrostatic repulsion

Negative charge from adsorbed surfactant attracts opposite charge: double layer

Repulsion between double layers keeps particles apart (colloidal stability)



Micelles

- Fatty acids: C₁₂ = dodecyl, C₁₈ = stearic
- Ions have long nonpolar tail and polar head

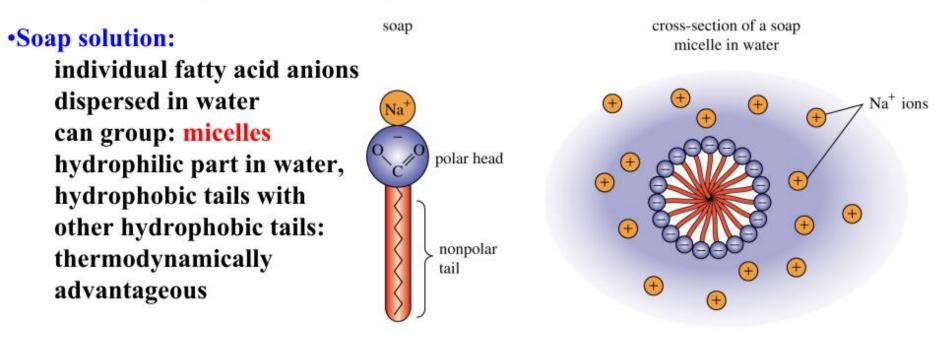


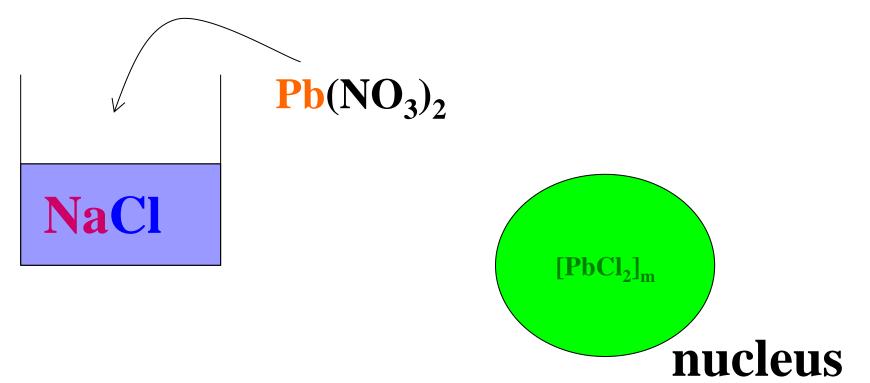
Figure 22.3 Blackman

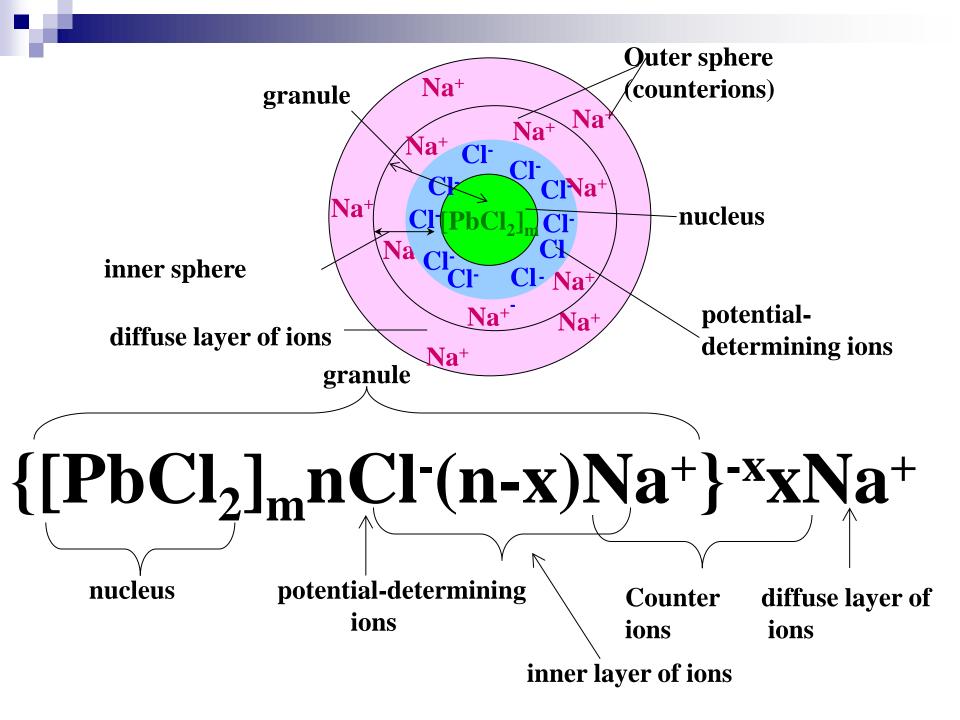
Micelles form above Critical Micelle Concentration (CMC)

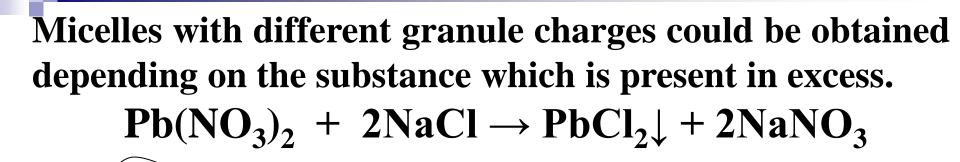
- Soap-water mixture: suspension of micelles in water.
- Relatively large micelles scatter light (colloidal) so soapy water looks cloudy

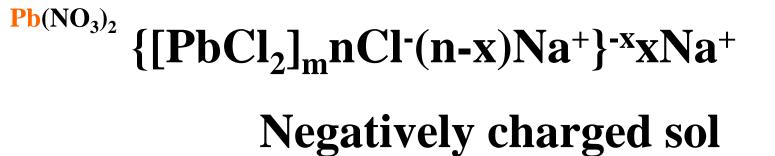
Structure of colloidal particle (micelle)

$Pb(NO_3)_2 + 2NaCl \rightarrow PbCl_2 \downarrow + 2NaNO_3$



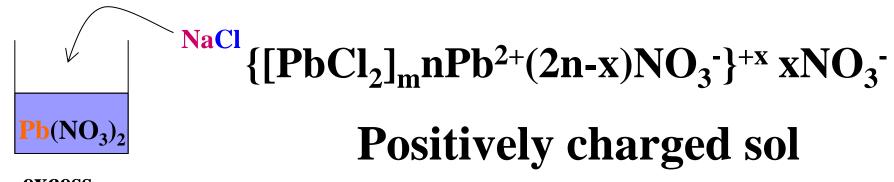






excess

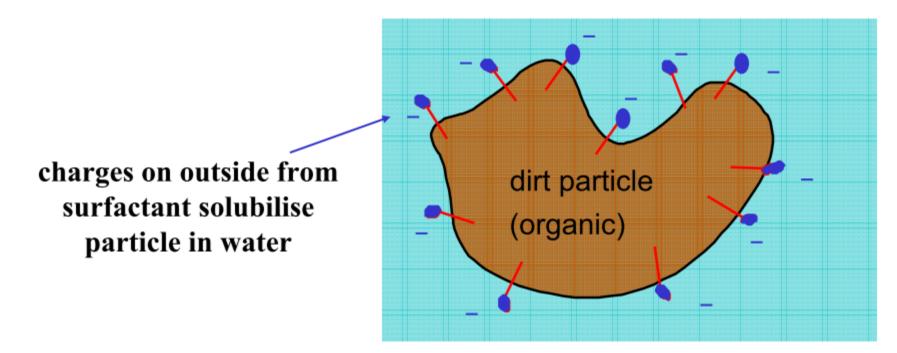
NaCl



excess

Surfactants

- "Dirt" is non-polar. Grease = long chain hydrocarbons
- However water is very polar and will not dissolve 'greasy dirt'
- Soaps, detergents (e.g. sodium dodecyl sulfate): emulsifying agent
 - Suspend normally incompatible grease in water

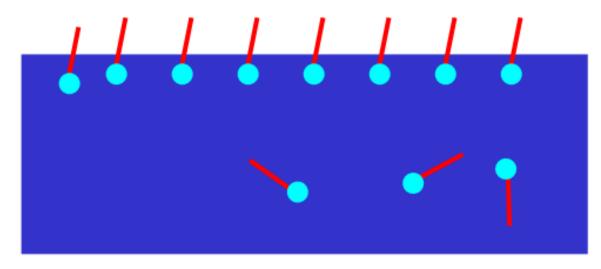


Hence called wetting agent or surfactant (= surface-active agent)

Surfactants at the interface

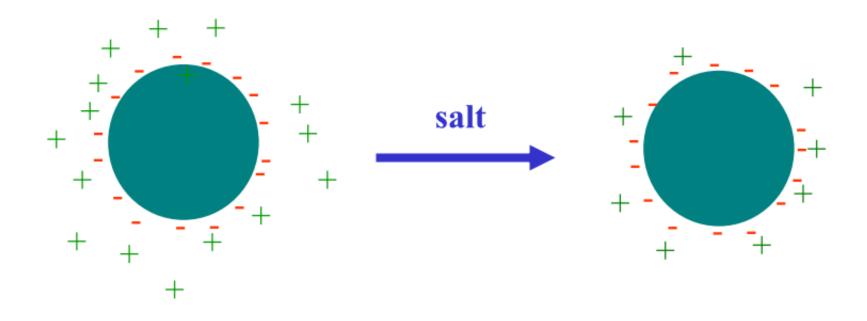
- Surfactants have hydrophobic and hydrophilic parts
- Hence both parts "happy" in micelles ("happy" = low free energy)
- Hydrophobic part also makes them accumulate at air-water interface

(hydrophobic part is at least out of the water)



Ions and colloidal stability

 Another effect of ions: they cause perturbation of double layer which gives electrostatically-stabilised colloids their stability



- Reduces electrostatic barrier
- Can cause coagulation

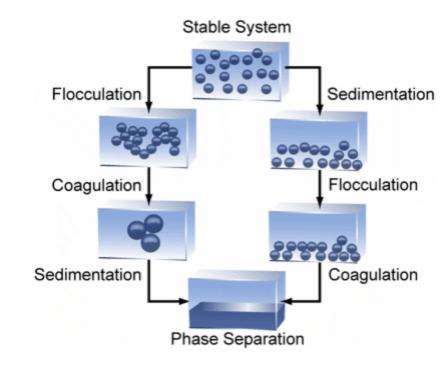
Stabilisation of colloids

>A stable colloidal system is one in which the particles resist flocculation or aggregation and exhibits a long shelf-life.

>Depends upon the balance of the repulsive and attractive forces that exist between particles as they approach one another.

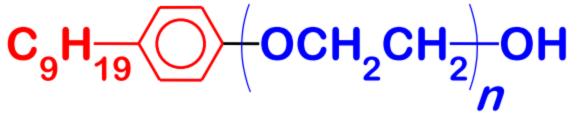
>If all the particles have a mutual repulsion then the dispersion will remain stable.

>If the particles have little or no repulsive force then some instability mechanism will eventually take place e.g. flocculation, aggregation etc.



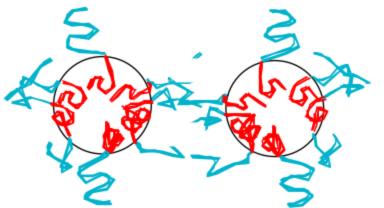
Polymeric surfactants (stabilisers)

Polymer with hydrophobic & hydrophilic parts



n is typically 10 - 40

Surrounds particle as "hairy layer"



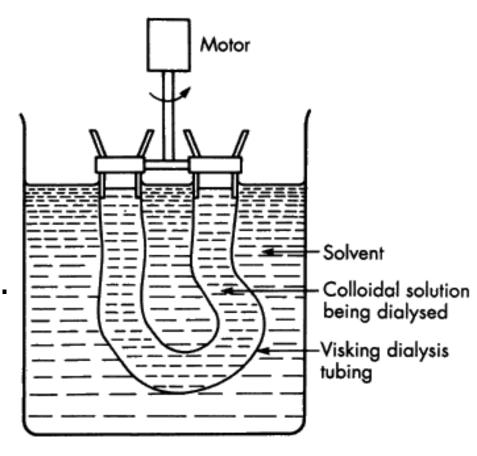
A steric (or polymeric) stabiliser: the other type of stabiliser

Purification of colloidal solutions:

When a colloidal solution is prepared is often contains certain electrolytes which tend to destabilize it. The following methods are used for purification:

1- Dialysis:

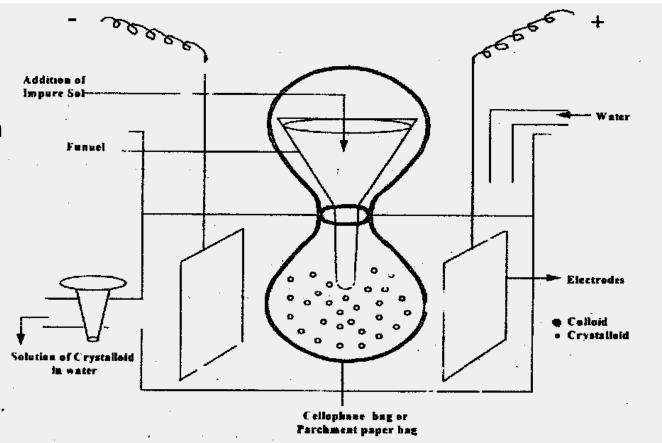
- Semipermeable cellophane membrane prevent the passage of colloidal particles, yet allow the passage of small molecules or electrolytes.



2- Electrodialysis:

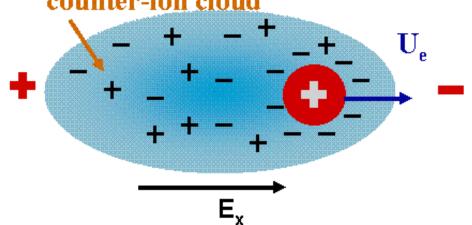
- In the dialysis unit, the movement of ions across the membrane can be speeded up by applying an electric current through the electrodes induced in the solution.
- The dialysis membrane allows small particles (ions) to pass through but the colloidal size particles (haemoglobin) do not pass through the membrane.

-The most important use of dialysis is the purification of blood in artificial kidney machines.



Electrophoresis

- Electrophoresis is the most known electrokinetic phenomena. It refers to the motion of charged particles related to the fluid under the influence of an applied electric field.
- If an electric potential is applied to a colloid, the charged colloidal particles move toward the oppositely charged electrode.
 counter-ion cloud



Applications of colloidal solutions:

- 1- **Therapy**--- Colloidal system are used as therapeutic agents in different areas.
- e.g- Silver colloid-germicidal Copper colloid-anticancer Mercury colloid-Antisyphilis
- 2- **Stability**---e.g. lyophobic colloids prevent flocculation in suspensions.
- e.g- Colloidal dispersion of gelatin is used in coating over tablets and granules which upon drying leaves a uniform dry film over them and protect them from adverse conditions of the atmosphere.

Applications of colloidal solutions:

- 3- Absorption--- As colloidal dimensions are small enough, they have a huge surface area. Hence, the drug constituted colloidal form is released in large amount.
- e.g- sulphur colloid gives a large quantity of sulphur and this often leads to sulphur toxicity
- 4-Targeted Drug Delivery--- Liposomes are of colloidal dimensions and are preferentially taken up by the liver and spleen.

Applications of colloidal solutions:

5- *Photography:*

A colloidal solution of silver bromide in gelatine is applied on glass plates or celluloid films to form sensitive plates in photography.

6- *Clotting of blood:*

- Blood is a colloidal solution and is negatively charged.
- On applying a solution of FeCl₃ bleeding stops and blood clotting occurs as Fe⁺³ ions neutralize the ion charges on the colloidal particles.

Thank you for attention!

